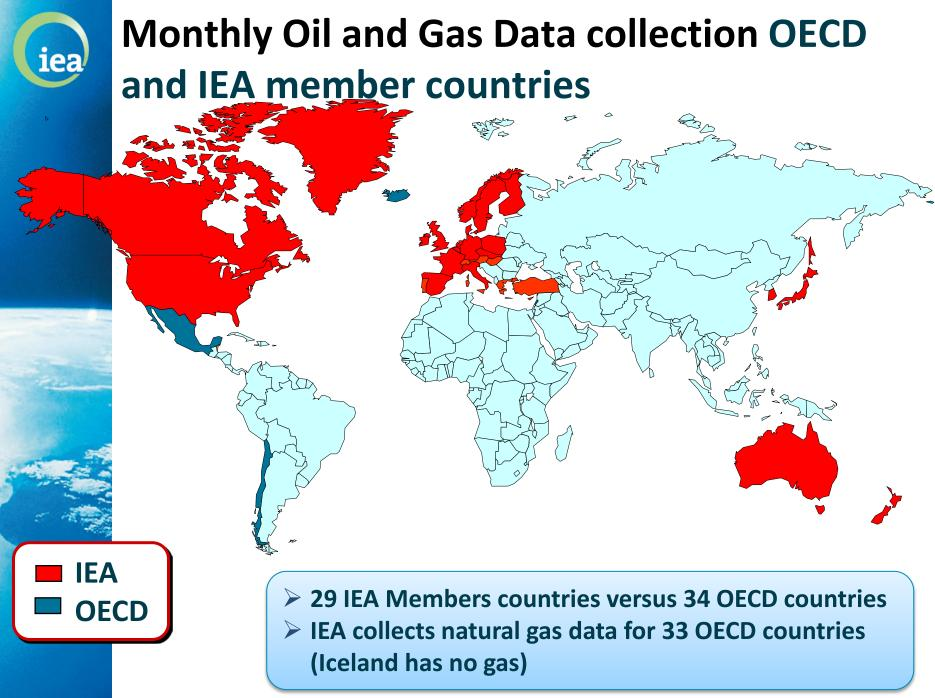
JODI

Challenges and opportunities in monthly data collection

Erica ROBIN
Energy Data Center









What does the IEA collect in terms of monthly data?

Oil:

MOS



Monthly Oil

JODI Oil



Natural Gas:





Monthly Gas





Gas Trade Flows







Challenges for organizations

■ Timeliness and Sustainability

Completeness

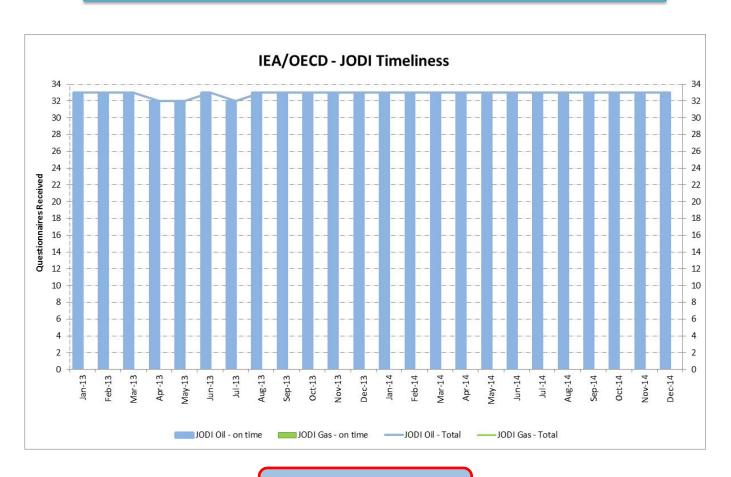
Data quality

Staff changes



Timeliness and Sustainability

The monthly deadline has to be respected All countries need to report every month

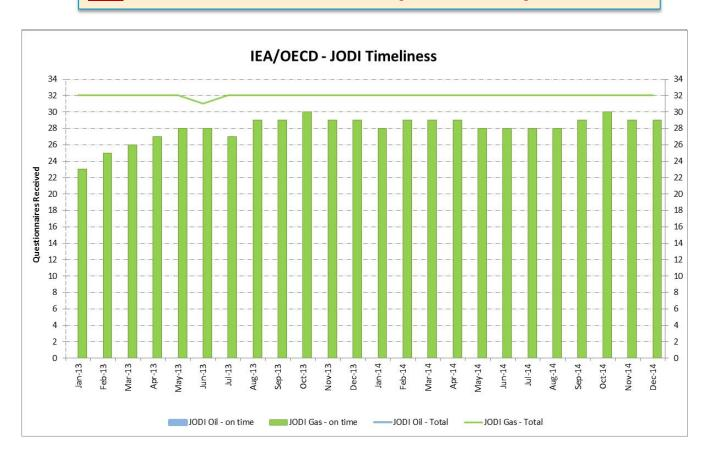






Timeliness and Sustainability

The monthly deadline has to be respected All countries need to report every month







Completeness

IEA/OECD completeness JODI Oil

	July-Dec 2013	Jan-Jun 2014	July-Dec 2014
Country	Complete	Complete	Complete
,	ness (%)	ness (%)	ness (%)
Australia	☺	☺	☺
Austria	☺	☺	☺
Belgium	☺	☺	☺
Canada	☺	☺	☺
Chile	☺	☺	☺
Czech Republic	☺	☺	☺
Denmark	☺	☺	☺
Estonia	☺	☺	☺
Finland	☺	☺	☺
France	☺	☺	☺
Germany	☺	☺	☺
Greece	☺	☺	☺
Hungary	☺	☺	☺
lceland	☺	☺	☺
Ireland	☺	☺	☺
Italy	☺	☺	☺
Japan	☺	☺	☺
Korea	☺	☺	☺
Luxembourg	☺	☺	☺
Мехісо	☺	☺	☺
Netherlands	☺	☺	☺
New Zealand	☺	☺	☺
Norway	☺	☺	☺
Poland	☺	☺	©
Portugal	☺	☺	☺
Slovak Republic	☺	☺	☺
Slovenia	☺	☺	☺
Spain	☺	☺	☺
Sweden	☺	☺	☺
Switzerland	☺	☺	☺
Turkey	☺	☺	☺
United Kingdom	☺	☺	☺
United States	☺	⊕	☺

All data needs to be reported

JODI Oil

IEA/OECD JODI Oil Completeness	July-Dec 2013	Jan-Jun 2014	July-Dec 2014
©	33	33	33
⊜	0	0	0
8	0	0	0
Total	33	33	33

Regular updates to completeness rating



Completeness

IEA/OECD completeness JODI Gas

	July-Dec 2013	Jan-Jun 2014	July-Dec 2014
Country	Complete	Complete	Complete
	ness (%)	ness (%)	ness (%)
Australia	⊕	⊕	⊜
Austria	☺	☺	☺
Belgium	☺	☺	☺
Canada	☺	☺	☺
Chile	⊕	☺	☺
Czech Republic	☺	☺	☺
Denmark	☺	☺	☺
Estonia	☺	☺	☺
Finland	☺	☺	☺
France	☺	☺	☺
Germany	⊜	⊜	⊜
Greece	☺	☺	☺
Hungary	☺	☺	☺
Ireland	⊜	⊜	⊜
ltaly	☺	☺	☺
Japan	☺	☺	☺
Korea	☺	☺	☺
Luxembourg	⊜	⊜	(4)
Мехісо	⊜	⊜	⊜
Netherlands	⊜	☺	☺
New Zealand	⊜	⊜	⊜
Norway	8	⊜	⊜
Poland	☺	☺	☺
Portugal	☺	☺	☺
Slovak Republic	⊜	⊜	⊜
Slovenia	☺	☺	☺
Spain	☺	☺	☺
Sweden	⊕	⊕	⊜
Switzerland	⊜	⊜	⊜
Turkey	☺	☺	☺
United Kingdom	☺	☺	☺
United States	☺	☺	☺

All data needs to be reported

JODI Oil

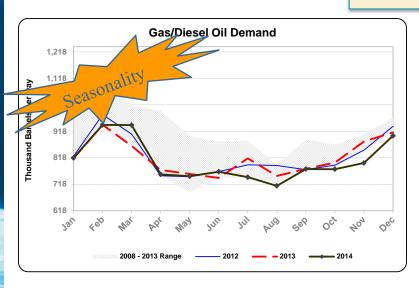
IEA/OECD JODI Gas Completeness	July-Dec 2013	Jan-Jun 2014	July-Dec 2014
©	20	22	22
⊜	11	10	10
8	1	0	0
Total	32	32	32

Regular updates to completeness rating

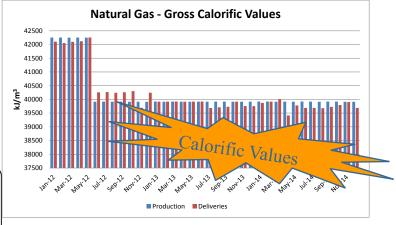


Data Quality

Ensuring the validity of the data







Reliability, seasonality, comparability, trade data, confidentiality . . .



Addressing the challenges

■ Timeliness

- Monthly submissions have become a routine
 deadline 25th –
 countries not submitting are contacted
- Sustainability
 - Most countries submit on a regular basis Exceptionally when there is a problem they are reminded and hierarchical superiors may be alerted if needed

Completeness

Monthly availability of data Suggest ways of obtaining the data and enhancing data collection systems



Addressing the challenges

Data quality

- Continuous checking of data: balance, outliers etc.
- Comparison with external data
- Internal consistency checks
- Problems detected are discussed with administrations

Staff changes

Training and capacity building

Ensure definitions and importance of submissions are understood

Early communication with data suppliers

Evaluation of quality when more final data become available



Challenges for JODI participants,

- Dealing with data suppliers
 - High number of data suppliers
 - Proving value of submissions
 - Timeliness
 - Burden on businesses



Workload

Staff movements





How can JODI Partners help?

- Continue raising the profile of statistics
- Call on policy makers to ensure appropriate resources are provided
- Ensure regular training and capacity building opportunities
- Inform how JODI data are used
- Provide access to good practice documents

Thank you