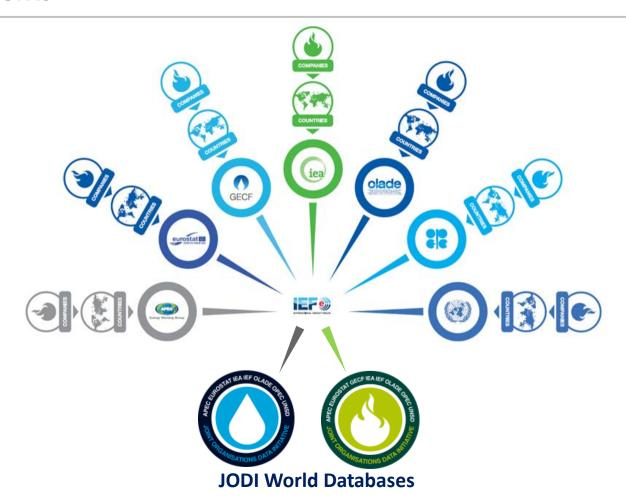


Key features that differentiate JODI: How JODI data are collected and processed

Stève Gervais – Head of Unit – Monthly Oil and Gas Statistics - IEA JODI Data-User Seminar – 11 June 2019, Tokyo

How JODI works





At a national level



- Company/Industry level
 - Collection of data from different production units
 - Submission of data to central administration
- Administration level
 - Evaluate validity of submitted data
 - Add other data (e.g. administrative data)
 - Estimate missing/incomplete information
 - Aggregate at a national level
 - Submit to international organization

At an organization level



- Interaction with administrations
 - Provide support for technical and methodological issues
 - Encourage complete submissions
 - Encourage revisions when data become final
 - Training and capacity building
- Ensuring the validity of the data
 - Continuous checking of data: balance, outliers etc.
 - Comparison with external data when available
 - Internal consistency checks for complete submissions
 - Problems detected are discussed with administrations
- Send data to IEF for final validation and publication

Key features of the JODI



- Extensive coverage
 - JODI Oil
 - +110 countries
 - Around 90% of global supply and demand

- JODI Gas
 - ≈ 90 countries
 - Around 90% of global supply and demand

- Official data
 - Data published is as submitted (after data quality exchanges)
 - Metadata included
 - No estimation for missing information (at organizational level)
- Centralized/harmonized dissemination
 - Published time table of updates
 - Beyond 20/20 and CSV format

JODI are short-term data

Challenges



Timeliness and Sustainability

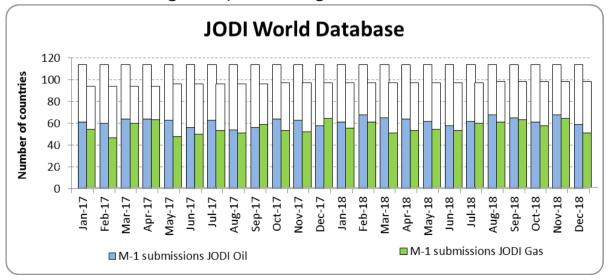
Completeness and Confidentiality

Timeliness vs. Data Quality vs. Completeness

Timeliness



- Challenging M-1 deadline
 - 25th of the month following reference month
 - Multiple departments/agencies involved in collection
 - Time needed for checking and processing

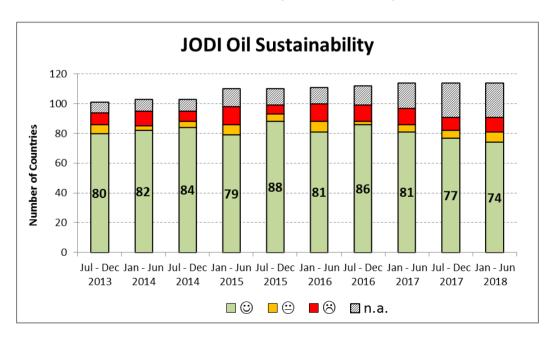


Difficult for all countries to meet the monthly deadline

Sustainability



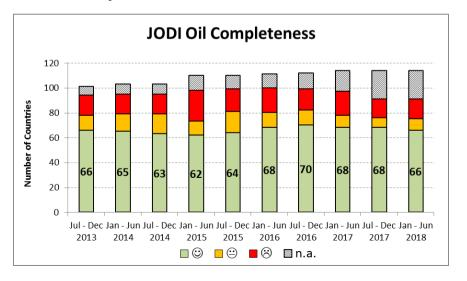
- To be of most use JODI needs regular monthly reporting
 - Some countries miss certain months
 - Some countries submit later (quarterly or annually)



Completeness and Confidentiality



- Availability of monthly data in countries
- Submission of revisions with more complete data
- Issues of confidentiality
 - Legislative issues/authorisation
 - Perceived as commercially sensitive information



Timeliness vs. Quality vs. Completeness



JODI data are short-term data

Availability and quality of early data

Revisions to first released information

Consistent methodology help make data useful

Trends and levels

Data Characteristics



JODI

- Short term preliminary data
- Monthly M-1
- Key data Supply Side
- Seasonality analysis

Annual data

- Final annual data
- Annual Y-2
- Supply and Demand
- Higher level of detail

JODI

- Early key data for over 90 countries
- Provide basis for early analysis of markets
- Sum of 12 months not comparable to annual data

Increased interaction of JODI users and data producers



Users

- Share knowledge Use JODI Forum
 - On data issues and market analysis
 - With other users and JODI partners
- Increase understanding of data issues
- Help identify potential areas of development
- Data providers/administrations/organizations
 - Awareness/understanding of how data are used
 - Visibility of output and its impact on analysis
 - Access to Forum, etc.



www.iea.org